## MSP Airport Long Term Plan Stakeholder Advisory Panel





Meeting #4 December 10, 2021

## Meeting Agenda



#### Emerging from the Pandemic Roy Fuhrmann, COO

#### **Recap and Reconnect**

Dana Nelson, Director of Stakeholder Engagement

Update from MAC's Airport Planner Lydia Werner, MAC Airport Planner

#### MSP Airport Forecast Update Jeff Stanley, Ricondo and Associates

#### **Panel Discussion**

What adjustments to long-term airport facility planning should be considered in light of the pandemic?

## Emerging from the Pandemic

**CONTRACT** 



Roy Fuhrmann Chief Operating Officer

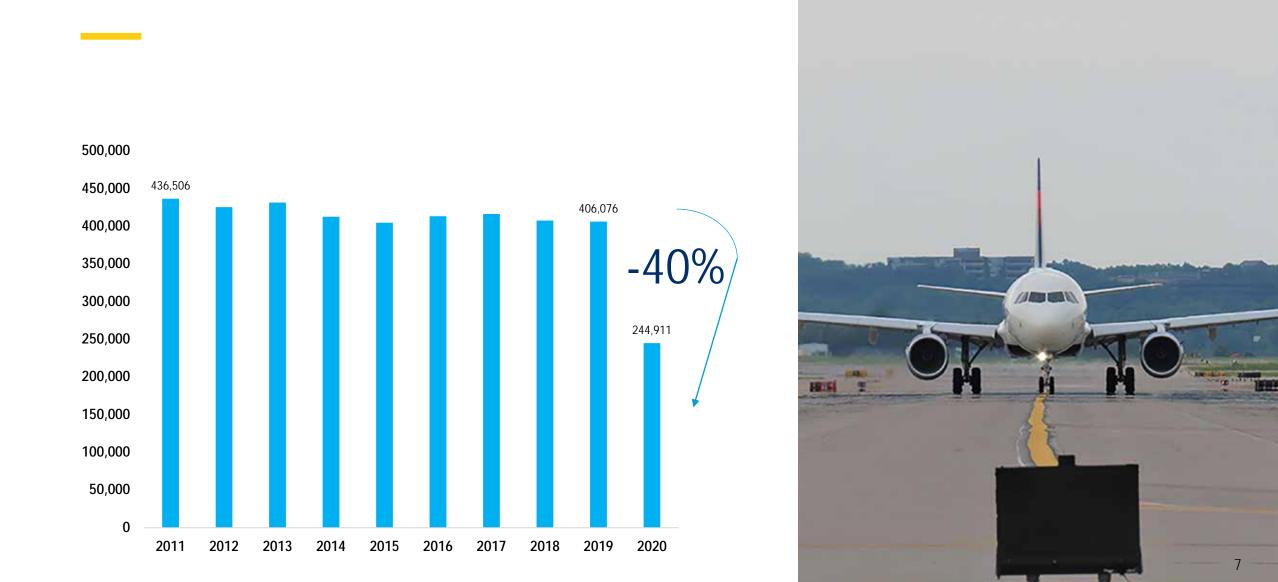


## COVID Impacts

#### 2020 MSP Passenger Activity



### 2020 MSP Operations Activity



### Pandemic - Industry Impact

- U.S. airports = losses of \$40 billion
   March 2020-March 2022
- MAC losses = \$215-\$220 million in 2020
- MAC projected revenue decline of \$93 million in 2021



### Pandemic - Relief and Partner Support

#### CARES ACT + Coronavirus Response and Relief Supplemental Grants

- MSP \$158 million allocated to date
- Other MAC airports \$678,000 allocated to date

#### American Rescue Plan Act of 2021 Grant

- MSP- \$118 million
- MSP concessions- \$16.4 million
- Other MAC airports \$621,000

#### **Relief for our Partners**

- Airlines \$68 Million
- Concessions, auto rental and passenger services businesses \$35 million



#### Pandemic – Federal Infrastructure Deal



- \$20 billion for airports over 5 years
- AIP entitlement formula funding= \$3 billion/year.
  - / MSP would receive an estimated \$37.5 million in FFY2022 and FFY2023 with future enplanements determining funding in years 2024 to 2026
  - Projects must be PFC eligible and subject to local matching share of 25%
- GA airports would share \$520 million in funds based on projects included in FAA NPIAS
- Terminal Development Projects = \$1 billion/year
  - / MSP can compete for funding to replace aging infrastructure, increase ADA compliance or improve energy efficiency.
  - / Amounts subject to local matching share of 20%

### Pandemic – Uneven Passenger Recovery

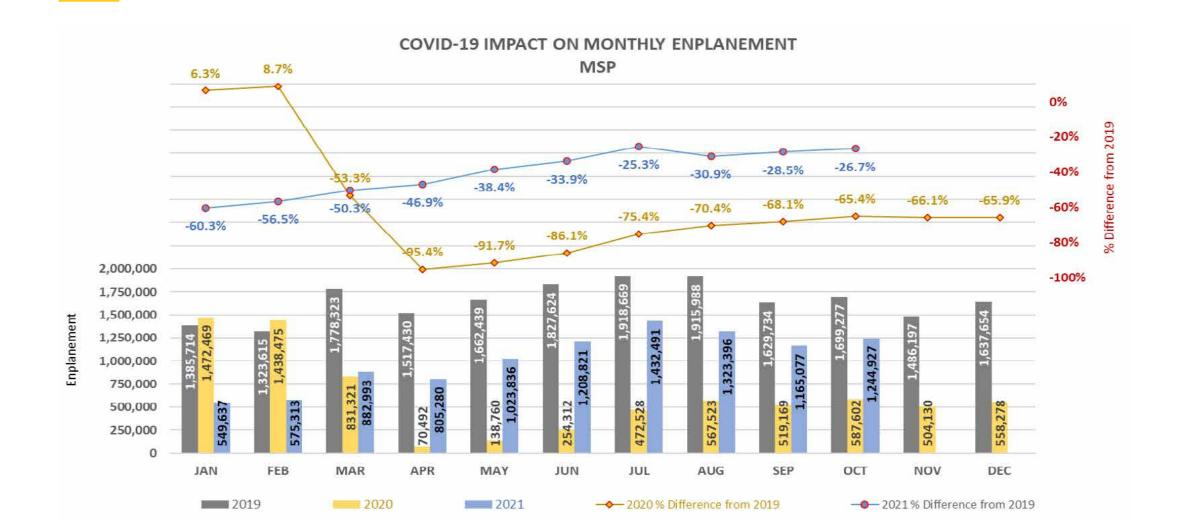
- All regions of US Now Recovering
- Easing of international entry restrictions into U.S. in November
- Business passenger recovery closing gap on leisure sector
- Recovery depends on mix of leisure/business or domestic/int'l service

Source: TSA Daily Reports

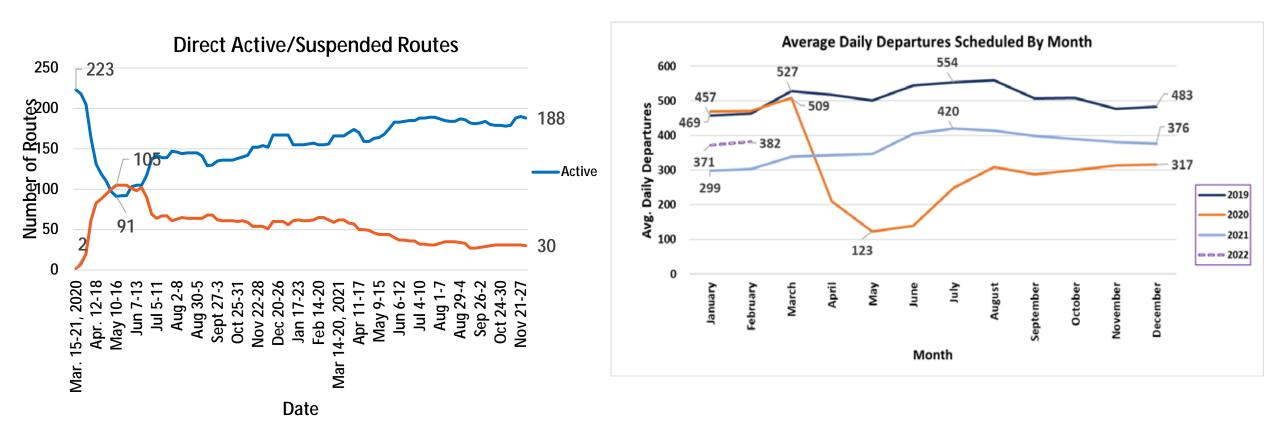
Great SEA Lakes 76% East 69% Mountain 90% Pacific 71% O MDV Central □ >100% SFO ( 77% O DEN **90-99%** OCLT OBNA **80-89%** рнх О O SAN Southeast **70-79%** O DFW 83% тра ■ < 70% Southwest IAHO Florida 87% 93% 8 MIA

#### Sept/Oct 2021 vs 2019 TSA Screenings

#### Pandemic Recovery - Enplanements



#### Pandemic Recovery - Routes



### Air Service Recovery

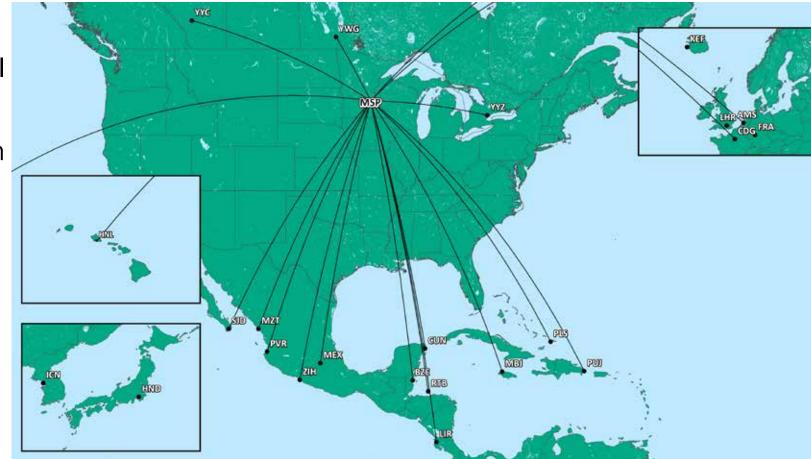
27 NEW DOMESTIC ROUTES IN 2021



90% of Domestic Routes Recovered

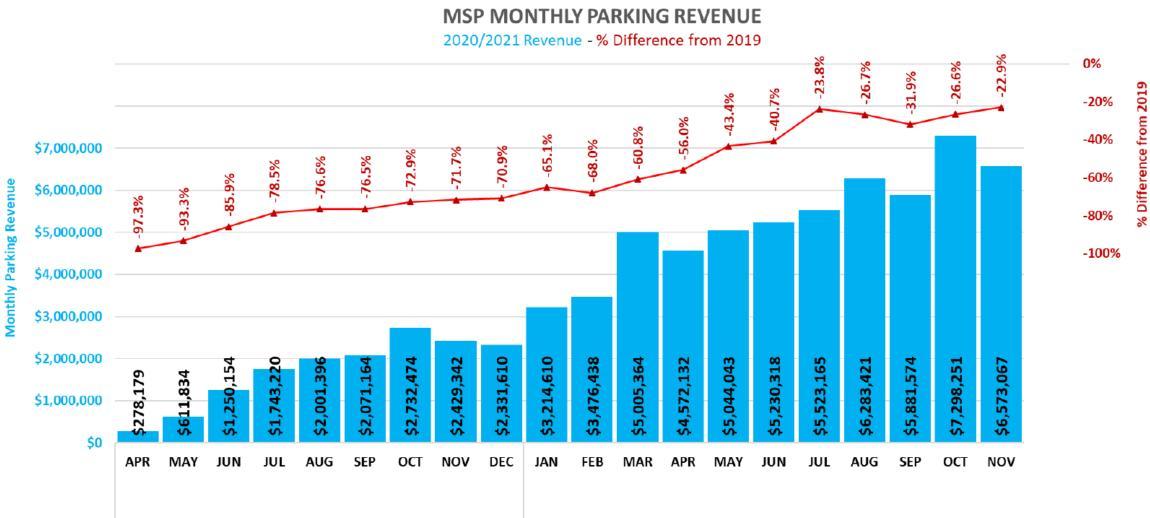
### Air Service Recovery



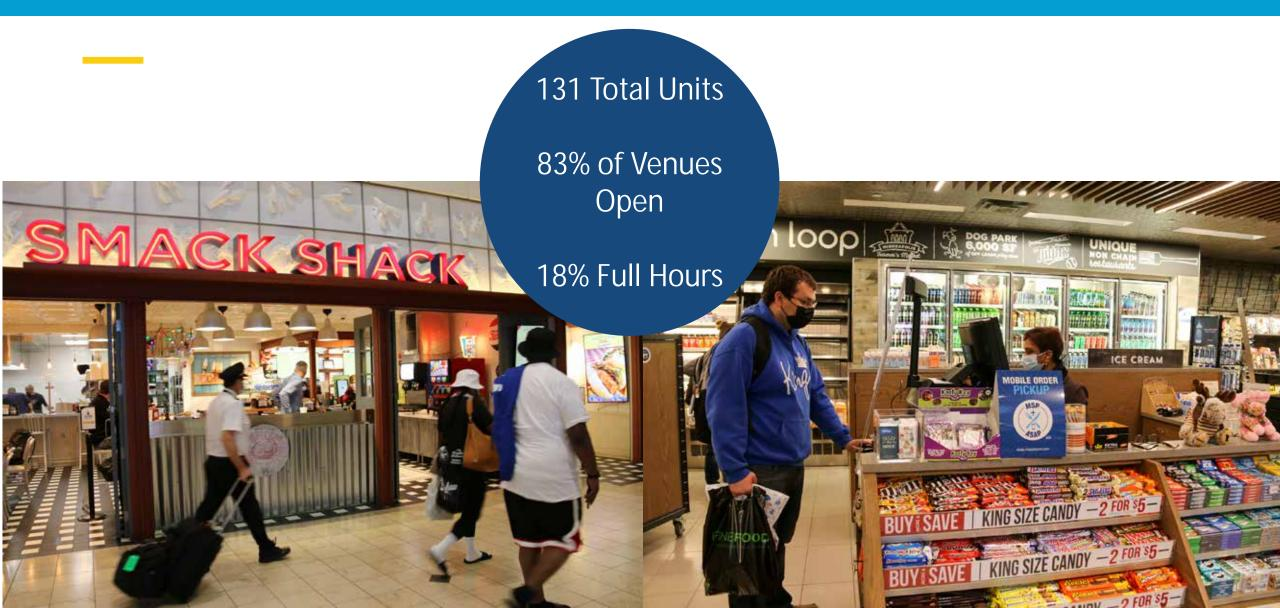


#### WINTER INTERNATIONAL SERVICE

### Pandemic - Parking



#### Pandemic - Concessions





## TRAVEL CONFIDENTLY MSP

Health Safety Program

# TRAVEL CONFIDENTLY MSP



#### Face Mask Regulations Update

- TSA security directive requires face coverings to be worn inside airports, on aircraft and on other modes of transportation.
- Enforcement of federal mask regulations extended through March 2022.





## Best-in-Class Cleaning/Infectious Disease Prevention

GBAC Star™ Program ACI Airport Health Accreditation Program

- Minimize the spread of COVID-19 and combat future health threats
- Require the highest standards of facility cleanness, safety and operational measures
- Consistent global standards build consumer confidence in airport health safety to help push for sustained recovery in air travel.

### **COVID-19 Testing & Vaccines**



- MDH COVID-19 Saliva Test Site at MSP
- MSP Terminal 1 COVID-19 Wandertest rapidtesting site opened for passengers
- MN vaccination sites open at Terminal 1 and Terminal 2. Appointments via Minnesota Vaccine Connector: vaccineconnector.mn.gov

## Toward a Touchless Journey

- Pre-booked Parking
  - / Online reservation system
  - / Customers receive confirmation email with a QR code used to enter and exit parking
- Simplified Arrival
  - / Introduced at MSP in January
  - / Streamlines process of re-entering the country

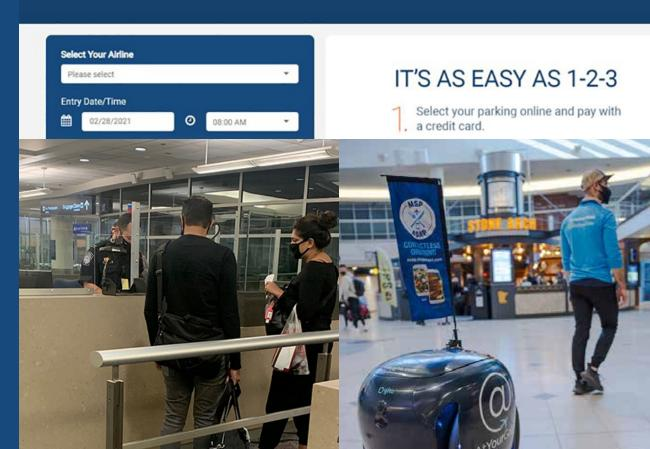
#### • MSP ASAP

/ One-stop online ordering for food pick up or delivery: <u>asap.mspairport.com</u>

#### **Prebooked Parking**

NEW! Purchase your parking online before you arrive. When you prebook, you don't have to worry about getting a spot. You're guaranteed a place to park.









## **Reimagining Success**

### Terminal 1 Roadway, Ground Transportation and Parking



## Terminal 1 Ticketing and Baggage Claim



## G Concourse Expansion & Delta Skyclub





## A Commitment to Excellence

### **Globally Recognized for Customer Service**

- ACI Director General's Roll of Excellence
  - / MSP was one of only seven airports worldwide to receive the Roll of Excellence recognition.
- The ASQ program surveys travelers at 300 airports around the world.
  - MSP was named the Best Airport
     in North America for four straight
     years.



Named Best Airport in North America



The Airport Service Quality award is based on travelers' satisfaction scores as reported to Airports Council International. Thank you to all the employees, volunteers and passengers for making MSP the best of the best.

alegory: 25-40 million passong



Mijksenaar Helping people navigate spaces and places

#1

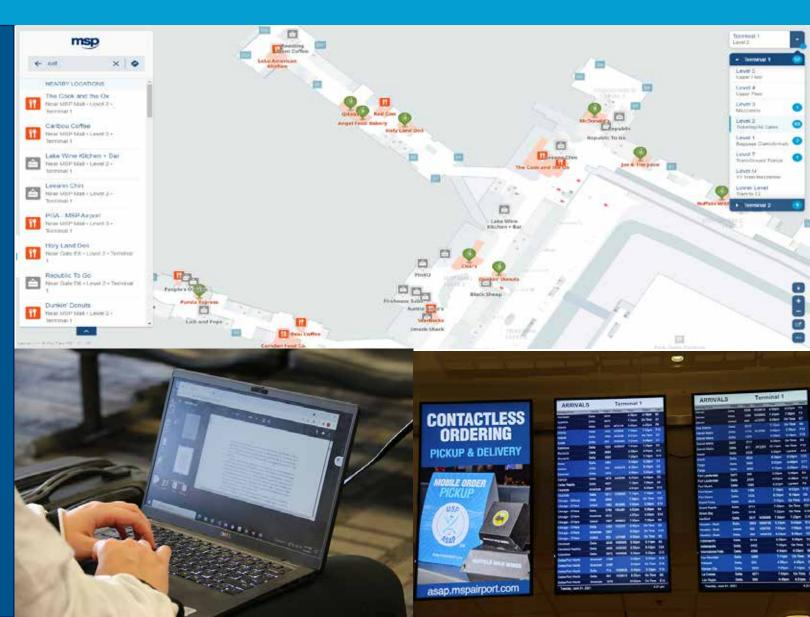
## Digital Airport Index North America 2021

• Connectivity

• Social Service and Automation

**MSD** 

- Website
- Interactive Maps
- Digital Wayfinding
- Commerce
- Social Media
- Data



#### Most Efficient Airport Award

- ATRS Annual Benchmarking Awards
- Most Efficient in North America, 25-40 million passenger category
- Only 12 Airports recognized globally this year
- Commitment to safe and efficient operations
- 4<sup>th</sup> Award in five years

## MSP

Most Efficiently Managed Airport in North America

24-40 Million Passenger Category

Air Transport Research Society

#### mspairport.com msp

#### Important Travel Information:

Per Federal Orders, faite coverings are required at U.D. sincorts Learn mine about nor Traver Confidently program including COVID feating and marel requirements



#### metroairports.org



10110

About Us Our Airports Doing Business Community Connection

#### SEARCH

## Metropolitan Airports Commission

-24

## Recap and Reconnect



### **Stakeholder Advisory Panel**


- An advisory board representing major stakeholder groups that have an interest in the planning process.
- / The Panel serves several important functions, including:
  - S Representing a broad range of stakeholder groups;
  - S Receiving information about the planning process; and
  - S Communicating public concerns and aspirations as the voice of key stakeholders.



## Project Website

mspairport.com/long-term-plan

- Overview
- Community and Stakeholder Engagement
- Updated Progress and Schedule
- Documents and Links
  - Stakeholder Advisory Panel Report
  - Activity Forecast Executive Summary
- Frequently Asked Questions
- Contact Us



## Airport Planning Update



- The MSP LTP process began in 2019
- Inventory of MSP as well as Aviation Forecasts were completed before COVID pause
- Aviation forecasts were updated with actual
   2020 numbers and a post-pandemic recovery
   period
- Consultants have been reengaged for remaining tasks
- Process should be complete by the end of 2022

## MSP 2040 LTP Forecast Update



- The Baseline MSP 2040 LTP Forecast was originally completed in late 2019
- The forecast has been updated for all activity segments (e.g., passenger, cargo, GA, military)
- Two scenarios have been explored for the short-term passenger recovery
- Baseline design day schedules (DDFS) have been revised

#### Short-Term Considerations




- Airline recovery trends at MSP and airports served from MSP
  / Seat capacity
  / Fleet changes
  / Passenger loads
  / Cargo volumes
  / Influences of other hubs
- Economic recovery locally and in regions served from MSP
- Other industry forecasts
- Influence of non-traditional factors
   / Border closures
   / Willingness to travel

Range of outcomes developed

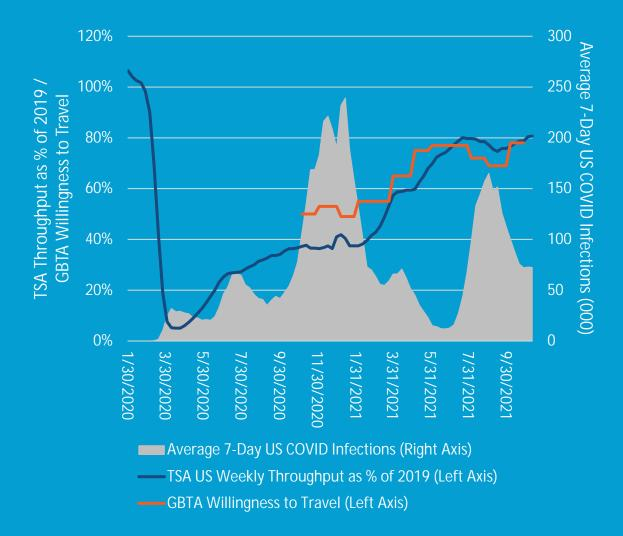
#### **Recent MSP Performance**

Airport Activity Metric	Year-to-Date Jan-Oct 2021 vs. 2019	Latest 3 Months Aug-Oct 2021 vs. 2019	Next 3 Months Dec-Feb 21/22 vs. 19/20
Passengers	61%	71%	NA
Scheduled Seat Capacity	71%	76%	81%
Passenger Aircraft Operations*	72%	76%	78%
Total Aircraft Operations	74%	79%	NA
Cargo Volumes	100%	106%	NA


\* Passenger aircraft operations for next three months are as scheduled. Source: MAC Reports (actual); Diio mi (scheduled)



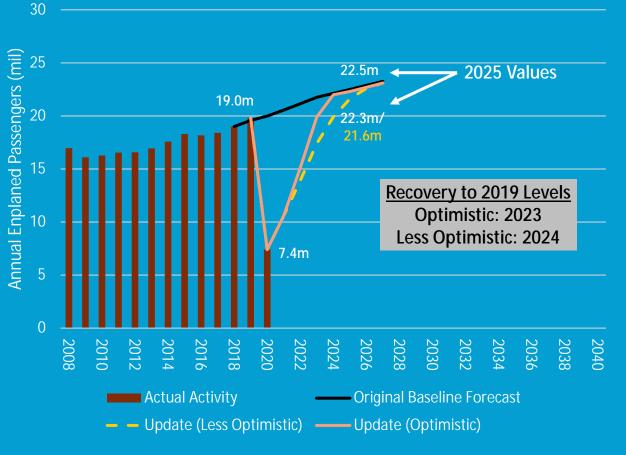
### **US Industry Travel Trends**




Sources: Transportation Security Administration (TSA) checkpoint reports; Global Business Travel Association Member COVID Poll (October 2021); Centers for Disease Control and Prevention



### Annual Enplaned Passenger Forecast (Short Term Only)



Source: MAC Reports (actual); Ricondo (forecast)



#### Longer-Term Considerations



 Economic recovery projected for MSP area and regions served from MSP

 Financial performance of airlines serving the Airport

 Changes to the airline industry hub network and competitive landscape

Changes to the cargo market outlook

#### Fleet announcements

## Highlights



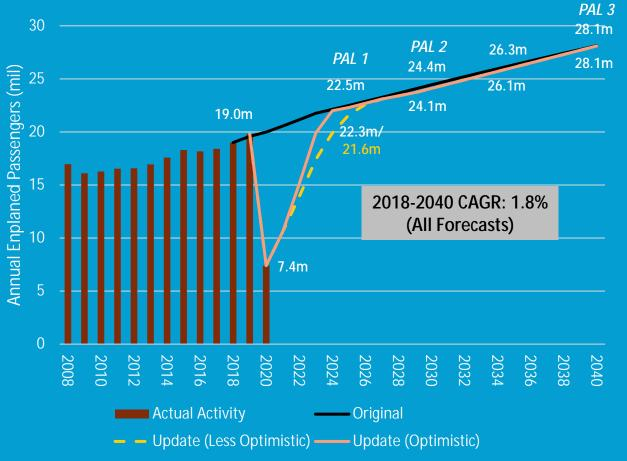
 No major structural changes expected for the airline industry hub network

 Longer-term economic drivers are mostly unchanged or improved from prior outlook

 Fleet changes cause a slight increase in the forecast of average seat capacity and slight decrease in forecast passenger aircraft operations

 An uptick in the cargo volume forecast results in a slight increase in cargo aircraft operations

### Annual Enplaned Passenger Forecast

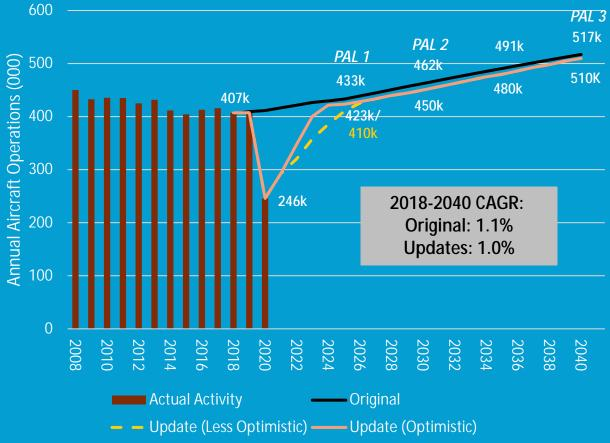


Source: MAC Reports (actual); Ricondo (forecast)





#### Annual Aircraft Operations Forecast



Source: MAC Reports (actual); Ricondo (forecast)

#### Planning Activity Level Years Achieved

#### Forecast of Enplaned Passengers

Planning Activity Level	Value	Original	<b>Update</b> (Less Optimistic)	<b>Update</b> (Optimistic)
PAL 1	22.5m	2025	2026	2026
PAL 2	24.4m	2030	2031	2031
PAL 3	28.1m	2040	2040	2040

#### Forecast of Total Aircraft Operations

Planning Activity Level	Value	Original	<b>Update</b> (Less Optimistic)	<b>Update</b> (Optimistic)
PAL 1	433k	2025	2027	2027
PAL 2	462k	2030	2032	2032
PAL 3	517k	2040	2042	2042



# Thank you

MetroAirports.org MSPAirport.com